

2300W & 3400W SERIES BLACK | WHITE

# PLATINUM SMART-HEAT™ ELECTRIC

Available in black and white, our Platinum Smart-Heat<sup>™</sup> Electric heater is specifically suited for low-clearance and design-focused spaces. This slim-line, stainless steel unit spreads comfort evenly in its space, all while minimising light emission and blending seamlessly into the background with our recess mounting solutions.

2300W & 3400W SERIES BLACK | WHITE

BROMIC



### SPECIFICATIONS

Reference the specification guide below to help you select the correct solution for your needs.

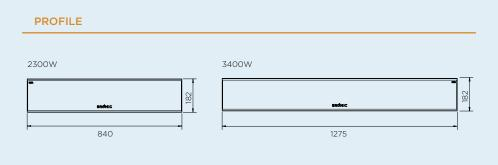
MODEL NUMBER	2300W SERIES	3400W SERIES
PRODUCT CODES PLATINUM ELECTRIC	BH0320004   BH0320009	BH0320006   BH0320010
PRODUCT CODES PLATINUM ELECTRIC MARINE	BH0320011   BH0320013	BH0320012   BH0320014
FUEL TYPE	ELECTRIC	ELECTRIC
COLOUR	BLACK   WHITE	BLACK   WHITE
HEAT AREA	6M <sup>2</sup>	10M <sup>2</sup>
RATED CURRENT	220 - 240V/9.6A	220 - 240V/14.2A
MINIMUM FLOOR CLEARANCE	WALL 1800MM	CEILING 2400MM
MOUNTING OPTIONS		
CEILING MOUNT	$\checkmark$	√
CEILING RECESS KIT PRODUCT CODES	BH3130017	BH3130027
WALL MOUNT	$\checkmark$	$\checkmark$
RECESSED   FLUSH MOUNT	✓	✓
CEILING POLE MOUNT	✓	✓
CEILING POLE (600MM) PRODUCT CODE	BH3130023	BH3130023
CEILING POLE (1200MM) PRODUCT CODE	BH3130024	BH3130024
FREESTANDING	-	-
CONTROL OPTIONS		
ON   OFF	$\checkmark$	$\checkmark$
ON   OFF PRODUCT CODE	BH3130019-1	BH3130019-1
DIMMER	$\checkmark$	$\checkmark$
DIMMER PRODUCT CODE	BH3130020-1	BH3130020-1
MASTER REMOTE *	$\checkmark$	$\checkmark$
MASTER REMOTE PRODUCT CODE	BH3130021	BH3130021

\* Control up to six zones of heaters with unlimited heaters per zone from a single control. Dimmer controller required. Remote Control operates within 30m of heaters.

Measurements displayed within this document are minimum requirements for installation. Bromic takes no responsibility for incorrect or non-compliant installations. All measurement in this document are displayed in mm.

### DIMENSIONS

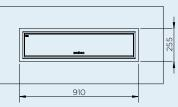
With a wide range of sizes available, find the ideal heater to suit your outdoor space.



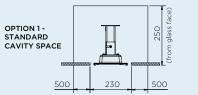
### **CEILING RECESS**

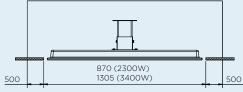
CEILING RECESS FRAME 2300W

CEILING RECESS FRAME 3400W

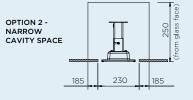


#### MINIMUM CAVITY SIZE FOR BOTH 2300W & 3400W MODELS





1346



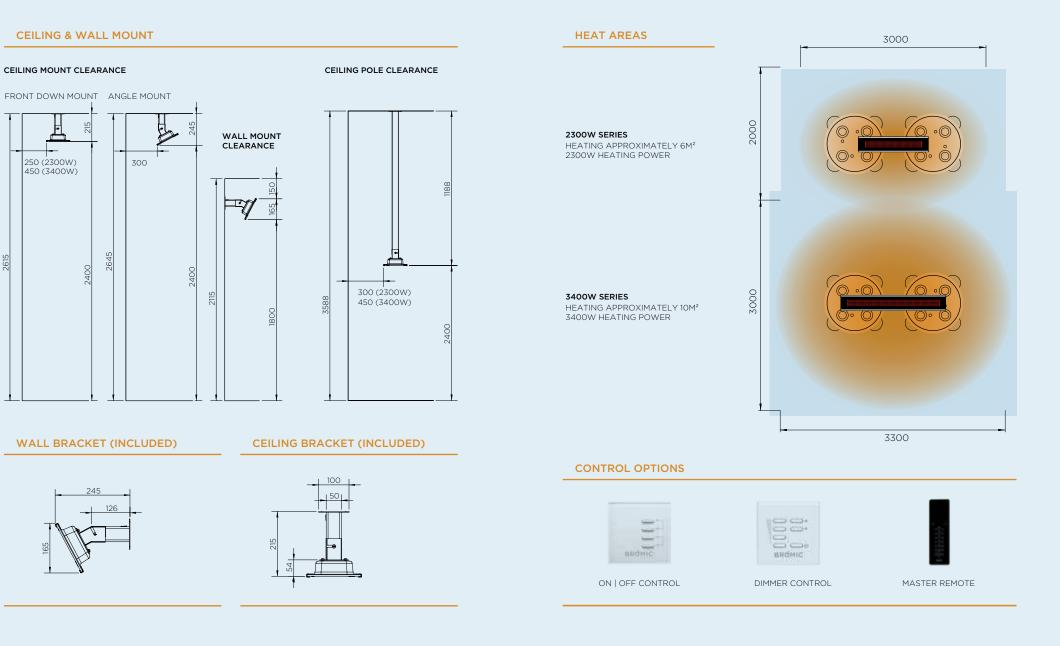


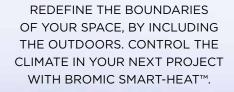
## MOUNT OPTIONS

With a wide array of mounting options, Bromic offers solutions to compliment any décor and provide functionality for ambiance and comfort.

### **HEATING REACH**

Creating ideal comfort levels, Bromic heaters offer a variety of heat distribution options to suit your outdoor heating needs.





NOCLE

VERSATILE MOUNTING SOLUTION Minimal vertical clearance

> HIGH PERFORMANCE CONSTRUCTION 304 stainless steel & tinted ceramic screer

BRÓMIC

CLEAN, COMPACT AND ELEGANT DESIGN For seamless integration

> COMPATIBLE WITH SMART-WIRELESS TECHNOLOGY

ADJUSTABLE MOUNTING BRACKETS Allows for directrional heat distribution

### **BROMIC.COM**

ASIA PACIFIC | NORTH AMERICA | EUROPE

Bromic pursues a policy of continuing improvement in design and performance of its products. The right is therefore reserved to vary specifications without notice.